

Stay With Me – Sam Smith

KEYBOARD

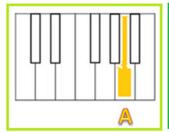
BLUE TASK

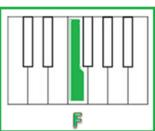
Play bass notes from the chord to accompany the melody.

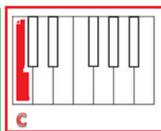
SIMPLIFY: Play the bass notes on the first beat of the bar only.

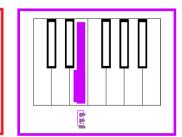
STRETCH: Play on each beat of the bar.

SUPER-STRETCH: Create a rhythm to play the bass notes to.









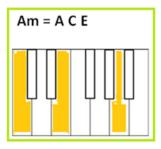
PURPLE TASK

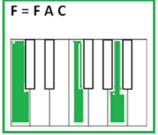
Play triad chords to accompany the melody.

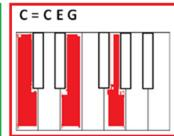
SIMPLIFY: Play a chord on the 1st beat of the bar only.

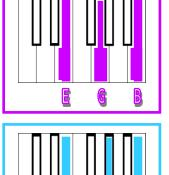
STRETCH: Play on each beat of the bar.

SUPER-STRETCH: Create a rhythm to play the chords to.









PINK TASK

Play broken chords to accompany the melody.

SIMPLIFY: Complete this task in pairs, one person plays the melody while the other plays the broken chords.

STRETCH: Play the broken chords in your left hand and the melody in your right.

SUPER-STRETCH: Create a different inversion of a broken chord.



